Faiz Malik
faiz.malik@pakomanfunds.com
Research Department
Tel: 92 (21) 111-POAMCL

World Stock Markets Comparison (Weekly)

PAKOMAN ASSET MANAGEMENT

Country/Indices	This Week	Last Week	Last Month	Last Year		Change (%)				52-Weeks		
	18-Dec-09	11-Dec-09	18-Nov-09	18-Dec-08	31-Dec-08	WoW	MoM	YoY	YTD	High	Low	Average
Dow Jones	10,328.9	10,471.5	10,426.3	8,605.0	8,776.4	-1.4%	-0.9%	20.0%	17.7%	10,501.1	6,547.1	8,818.0
Nasdaq	2,211.7	2,190.3	2,193.1	1,552.4	1,577.0	1.0%	0.8%	42.5%	40.2%	2,212.1	1,268.6	1,817.6
FTSE 100	5,196.8	5,261.6	5,342.1	4,330.7	4,434.2	-1.2%	-2.7%	20.0%	17.2%	5,382.7	3,512.1	4,530.5
KSE-100	9,183.7	9,037.3	9,144.8	7,785.3	5,865.0	1.6%	0.4%	18.0%	56.6%	9,845.7	4,815.3	7,568.9
BSE-30 Sensex	16,719.8	17,119.0	16,998.8	10,076.4	9,647.3	-2.3%	-1.6%	65.9%	73.3%	17,322.8	8,160.4	13,353.0
Hang Seng	21,175.9	21,902.1	22,840.3	15,497.8	14,387.5	-3.3%	-7.3%	36.6%	47.2%	22,944.0	11,344.6	17,778.1
Nikkei 225	10,142.1	10,107.9	9,676.8	8,667.2	8,859.6	0.3%	4.8%	17.0%	14.5%	10,639.7	7,055.0	9,284.0
Singapore	2,802.6	2,800.8	2,745.0	1,799.0	1,761.6	0.1%	2.1%	55.8%	59.1%	2,813.9	1,457.0	2,237.6
Newzealand	3,154.2	3,128.0	3,128.4	2,707.6	2,715.7	0.8%	0.8%	16.5%	16.1%	3,252.6	2,418.0	2,875.9
Malaysia	1,267.0	1,260.0	1,275.1	880.5	876.8	0.6%	-0.6%	43.9%	44.5%	1,280.0	838.4	1,066.8
Shanghai (China)	3,113.9	3,247.3	3,303.2	2,015.7	1,820.8	-4.1%	-5.7%	54.5%	71.0%	3,471.4	1,820.8	2,693.7
Jakarta (Indonesia)	2,509.6	2,519.1	2,484.2	1,351.8	1,355.4	-0.4%	1.0%	85.7%	85.2%	2,528.2	1,256.1	1,941.8
Kospi (Korea)	1,647.0	1,656.9	1,604.0	1,175.9	1,124.5	-0.6%	2.7%	40.1%	46.5%	1,718.9	1,018.8	1,408.4

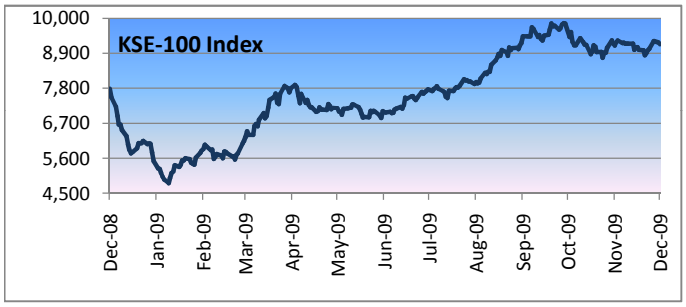

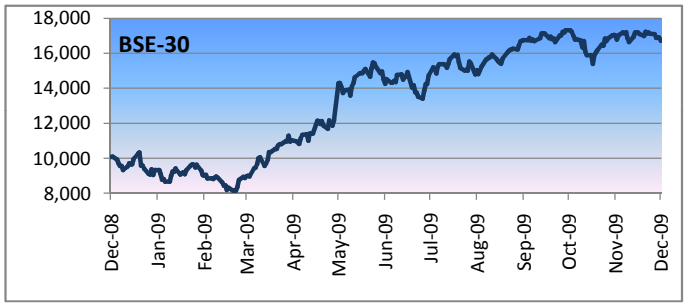

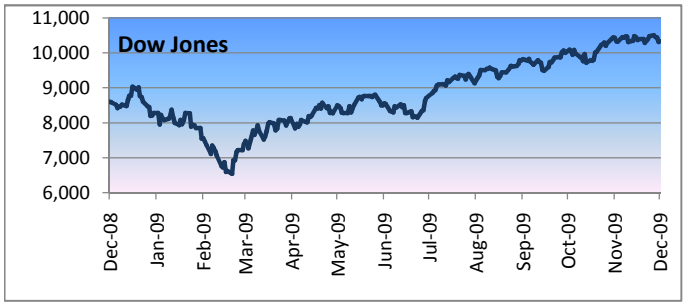

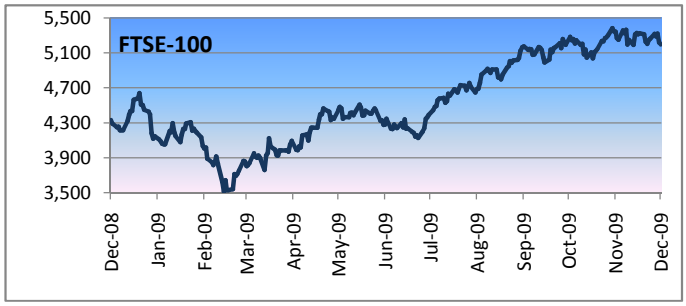

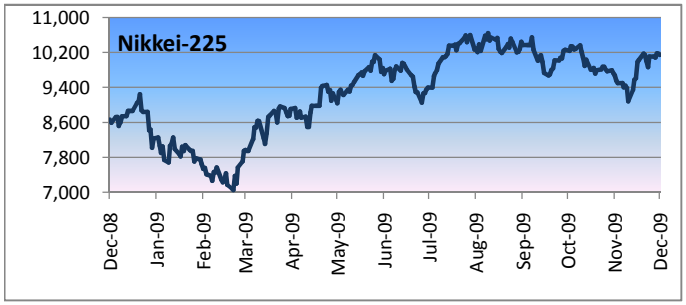

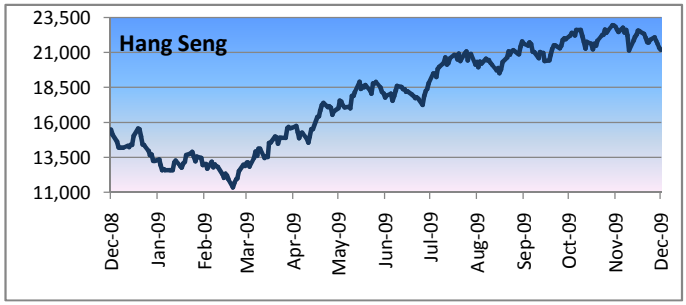

Source: *KSE, BLOOMBERG, YAHOO, POAMCL RESEARCH.*

Disclaimer: This news update is being circulated for information purposes only and no action is being solicited based on it. Information and calculations presented in this news update have been generated from sources which we believe to be reliable, however we do not represent that it is accurate, complete and should be relied upon. ***Pak Oman Asset Management Company Limited.*** does not assume any liability on it. This news update or any part of it should not be reproduced, published or distributed without prior permission.

For Details: Research Team: ***Pak Oman Asset Management Company Limited***, 1st Floor, Tower A, FTC, Shahrah-e-Faisal, Karachi. PABX: +9221-563-1020-4 Fax: +9221-563-1025